


CHAPTER



System

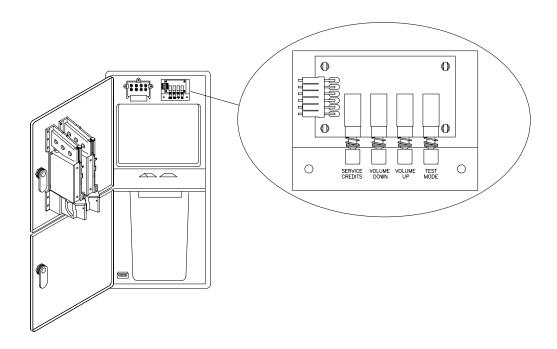


NOTICE: Information in this manual may change without notice. Midway Amusement Games, LLC reserves the right to make improvements in equipment function, design, or components as progress in engineering or manufacturing methods may warrant.

Menu System

Activating the Menu System

Unlock and open the upper cash door. Press the Test Mode pushbutton.



OPERATOR CONTROL SWITCHES

Common Operator Adjustments

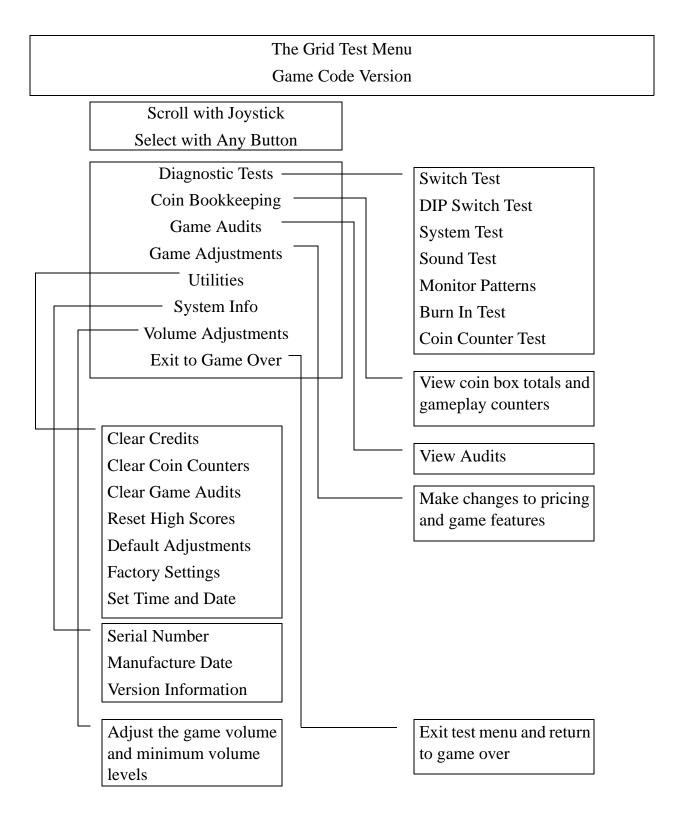
DIFFICULTY. See page 36

DURATION. See page 37

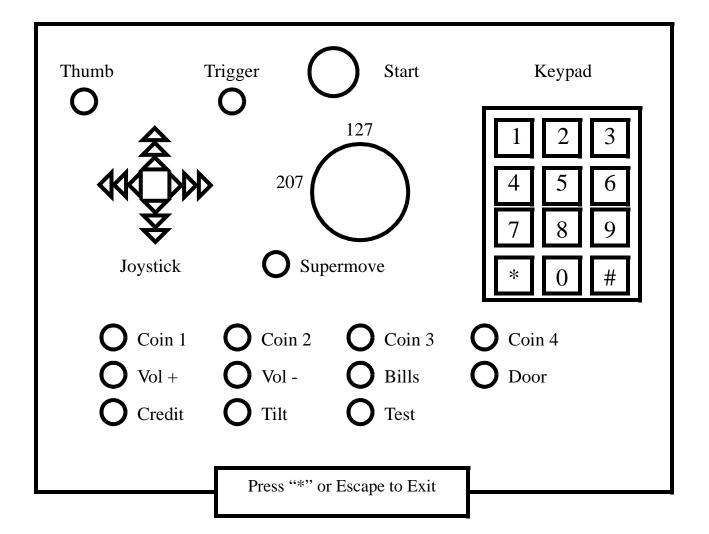
PRICING. See page 32

VOLUME. See page 41

VIOLENCE. See page 23



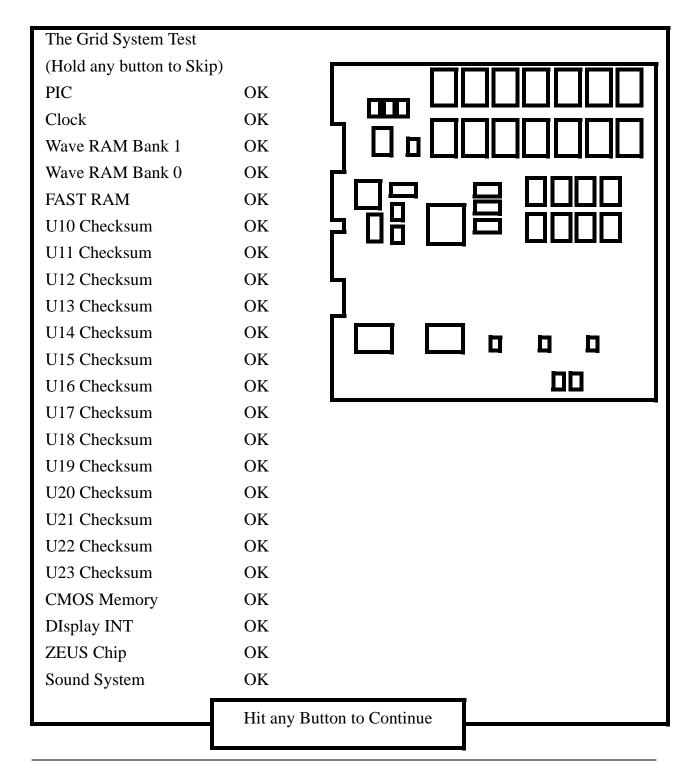
Main Menu
Diagnostic Tests
Switch Test



Main Menu	
Diagnostic Tests	
DIP Switch Test	

		DIP Switch Test				
Sw	itch 1					
1	OFF	Show Blood				
2	OFF	Not Used				
3	OFF	Not Used				
4	OFF	Not Used				
5	OFF	Not Used				
6	OFF	Not Used				
7	OFF	Not Used				
8	OFF	Not Used				
Sw	itch 2					
1	OFF	DIP Switch Coinage				
2	OFF	Sets Coin Mode (See Manual)				
3	OFF	Sets Coin Mode (See Manual)				
4	OFF	Sets Coin Mode (See Manual)				
5	OFF	Sets Country (See Manual)				
6	OFF	Sets Country (See Manual)				
7	OFF	Not Used				
8	OFF	Game Mode				
		Hit any Button to Continue				

Main Menu	
Diagnostic Tests	
System Test	



Main Menu
Diagnostic Tests
Sound Test

Scroll with Joystick
Select with Any Button

Sound System Test
Play Sounds
Return to Diagnostics Menu

Main Menu
Diagnostic Tests
Monitor Patterns

Scroll with Joystick
Select with Any Button

Red Screen
Green Screen
Blue Screen
Color Bars
Gray Scale
Sizing Pattern
Return to Diags Menu

Diagnostic Tests

Burn In Test

Burn In Test

(Press and hold any button to exit)

Total Cycles Completed: 0

<u>Description</u>	<u>Status</u>	<u>Pass</u>	<u>Fail</u>
PIC	OK	1	0
Clock	OK	1	0
Fast RAM	OK	1	0
CMOS Memory	OK	1	0
Display INT	OK	1	0
ZEUS	OK	1	0

Main Menu

Diagnostic Tests

Coin Counter Test

Mechanical Coin Counter Test

Joystick left/right selects meter

Press any button to click selected meter

Hit START to exit

Meter 1 Meter 2 Meter 3 Meter 4

Coin Bookkeeping

Coin Bookkeeping
Left slot coins
Right slot coins
Center slot coins
Fourth slot coins
Bill Validator Count
Paid Credits
Service Credits
Total Plays
Total Collection
Hit any Button to Continue

Game Audits

View Game Audits

Display Audit Data

Hours game was on (Next page) Kristy Chosen

Hours game was in play Darla Chosen

Total Plays Host Chosen

Single Player Buyin Cameraman Chosen

Player Buyin Scorpion Chosen

1 Player Count Subzero Chosen

2 Player Count Gridman Chosen

3 Player Count Dogs
4 Player Count Loffs

5 Player Count6 Player Count

Wes Chosen

Cyrus Chosen

April Chosen

Flint Chosen

Ike Chosen

Karasu Chosen

Trixi Chosen

Chiller Chosen

Cleo Chosen

Adjustments Menu

Adjustments Menu

Scroll with Joystick Select with Any Button

Custom Pricing
Custom Pricing
Mechanical Counters
Bill Validator
Tournament Mode
Free Play
Game Difficulty
Winner Stays
Game Clock Speed
Attract Mode Sounds
Blood Level
Return to Main Menu

Pricing Table

Use the Pricing Table below as a guide to select and/or verify the desired coin credit setting(s)

	START	CONTINUE	CREDITS/COIN	COIN 1	COIN 2	COIN 3	COIN4	BILL
ANTILLES	2	2	1/25¢, 4/1G	.25¢	1G			
AUSTRALIA 1	2	2	1/3X20¢, 2/\$1.00	.20¢	\$1.00			
AUSTRALIA 2	1	1	1/5X20¢, 1/\$1.00	.20¢	\$1.00			
AUSTRIA 1	2	2	1/5Sch, 2/10Sch	5 Sch	10 Sch			
AUSTRIA 2	2	2	1/2X5Sch, 3/2X10Sch	5 Sch	10 Sch			
BELGIUM 1	2	2	1/20BF	20BF	20BF			
BELGIUM 2	2	2	3/20BF	20BF	20BF			
BELGIUM 3	2	2	2/20BF	20BF	20BF			
BELGIUM ECA	2	2	1/20BF	5BF	20BF	50BF		
CANADA 1	2	2	1 / 2 x 25¢, 3 / \$1	25¢	25¢			
CANADA 2	2	2	1 / 2 x 25¢, 3 / \$1	25¢	\$1.00			
CANADA 3	2	2	3 / \$1.00, 6 / \$2.00	\$1.00	\$2.00			
CANADA ECA	2	2	1 / 2 x 25¢, 3 / \$1	25¢	Ψ2.00	\$1.00	\$2.00	
DENMARK	2	2	3/5DKr, 7/10DKr	5DKr	10DKr	ψ1.00	Ψ2.00	
FINLAND	2	2	1/1Fmk	1Fmk	5Fmk			
FRANCE 1	2	2	2/5Fr, 5/10Fr	5Fr	10Fr			-
FRANCE 1 FRANCE 2	2	1	2/5Fr, 4/10Fr	5Fr	10Fr			
FRANCE 3	2		1/5Fr, 3/10Fr	5Fr	10Fr			
FRANCE 4	2		1/5Fr, 2/10Fr	5Fr	10Fr			
FRANCE 5	2	1.	2/5Fr, 5/10Fr, 11/2 X 10Fr	5Fr	10Fr			
FRANCE 6	2	1	2/5Fr, 4/10Fr, 9/2 X 10Fr	5Fr	10Fr			
FRANCE 7	2	1	1/5Fr, 3/10Fr, 7/2 X 10Fr	5Fr	10Fr			
FRANCE 8	2	1	1/5Fr, 2/10Fr, 5/2 X 10Fr	5Fr	10Fr			
FRANCE 9	2	1	1/3 X 1Fr, 2/5Fr	1Fr	5Fr			
FRANCE 10	2	1	1/2 X 1Fr, 3/5Fr	1Fr	5Fr			
FRANCE 11	2	1	1/3 X 1Fr, 2/5Fr, 5/2 X 5Fr	1Fr	5Fr			
FRANCE 12	2	1	1/2 X 1Fr, 3/5Fr, 7/2 X 5Fr	1Fr	5Fr			
FRANCE ECA	1	1	1/10Fr, 2/20Fr, 4/30Fr	1Fr	5Fr	10Fr	20Fr	
FRANCE ECA 1	1	1	2/5Fr, 5/10Fr	1Fr	5Fr	10Fr	20Fr	
FRANCE ECA 2	1	1	2/5Fr, 4/10Fr	1Fr	5Fr	10Fr	20Fr	
FRANCE ECA 3	1	1	1/5Fr, 3/10Fr	1Fr	5Fr	10Fr	20Fr	
FRANCE ECA 4	1	1	1/5Fr, 2/10Fr	1Fr	5Fr	10Fr	20Fr	
FRANCE ECA 5	1	1	2/5Fr, 5/10Fr, 11/20Fr	1Fr	5Fr	10Fr	20Fr	
FRANCE ECA 6	1	1	2/5Fr, 4/10Fr, 9/20Fr	1Fr	5Fr	10Fr	20Fr	
FRANCE ECA 7	1	1	1/5Fr, 3/10Fr, 7/20Fr	1Fr	5Fr	10Fr	20Fr	
FRANCE ECA 8	1	1	1/5Fr, 2/10Fr, 5/20Fr	1Fr	5Fr	10Fr	20Fr	
FRANCE ECA 9	1	1	1/3 X 1Fr, 2/5Fr	1Fr	5Fr	10Fr	20Fr	
FRANCE ECA 10	1	1	1/2 X 1Fr, 3/5Fr	1Fr	5Fr	10Fr	20Fr	
FRANCE ECA 11	1	1	1/3 X 1Fr, 2/5Fr, 5/10Fr	1Fr	5Fr	10Fr	20Fr	
FRANCE ECA 12	1	1	1/3 X 1Fr, 3/5Fr, 7/10Fr	1Fr	5Fr	10Fr	20Fr	
FRANCE ECA 13	1	1	1/10Fr, 2/20Fr, 4/30Fr	1Fr	5Fr	10Fr	20Fr	
FREE PLAY				None	None	None	None	None
GERMANY 1	2	2	1/1DM, 6/5DM	1DM	5DM			
GERMANY 2	2	1	1/1DM, 7/5DM	1DM	5DM			
GERMANY 3	2	1	1/1DM, 8/5DM	1DM	5DM			
	2	1	1/1DM, 5/5DM	1DM	5DM			
	. –	1.	· ·				1	
GERMANY 4	2	1	11/1DM 6/5DM	111)[/]	15DIVI			
GERMANY 4 GERMANY 5	2	2	1/1DM, 6/5DM	1DM	5DM 2DM	5DM		
GERMANY 4 GERMANY 5 GERMANY ECA 1 GERMANY ECA 2	2 2 2	1 2 1	1/1DM, 6/5DM 1/1DM, 2/2DM, 6/5DM 1/1DM, 2/2DM, 6/5DM	1DM 1DM 1DM	2DM 2DM 2DM	5DM 5DM		

do not use

NAME	START	CONTINUE	CREDITS/COIN	COIN 1	COIN 2	COIN 3	COIN4	BILL
HUNGARY	2	2	1/2X10Ft, 3/2X20Ft	10Ft	20Ft			
ITALY	2	2	1/500Llt	500Llt	500Llt			
JAPAN 1	2	2	1/100Yen	100 Yen	100 Yen			
JAPAN 2	2	2	2/100Yen	100 Yen	100 Yen			
JAPAN 3	1	1	1/100Yen	100 Yen	100 Yen			
JAPAN 4	1	1	2/100Yen	100 Yen	100 Yen			
JAPAN 5	1	1	4/100Yen	100 Yen	100 Yen			
JAPAN 6	1	1	1/2X100Yen	100 Yen	100 Yen			
NETHERLANDS	2	2	1/1HFI, 3/2.5HFI	1HFI	2.5HFI			
NEW ZEALAND 1	1	1	1/\$1	\$1	\$2			
NEW ZEALAND 2	1	1	2/\$1	\$1	\$2			
NORWAY	2	2	3/5NKr, 6/10NKr	5NKr	10NKr			
SPAIN 1	2	2	1/100Pta, 6/500Pta	100Pta	500Pta			
SPAIN 2	2	2	1/100Pta, 5/500Pta	100Pta	500Pta			
SWEDEN	2	2	1/3X1SKr, 2/5SKr	1SKr	5SKr			
SWITZERLAND 1	2	2	1/1SFr, 6/5SFr	1SFr	5SFr			
SWITZERLAND 2	2	2	1/1SFr, 7/5SFr	1SFr	5SFr			
SWITZERLAND 3	2	2	1/1SFr, 8/5SFr	1SFr	5SFr			
UK ECA 1	1	1	1/50p, 3/£1.00	£1.00	50p	20p	10p	£2.00
UK ECA 2	1	1	1/50p, 2/£1.00	£1.00	50p	20p	10p	£2.00
UK ECA 3	1	1	1/30p, 2/50p, 5/£1.00	£1.00	50p	20p	10p	£2.00
UK 4	1	1	1/50p, 3/£1.00	£1.00	50p			
UK 5	1	1	1/50p, 2/£1.00	£1.00	50p			
UK ECA 6	1	1	1/30p, 2/50p, 4/£1.00	£1.00	50p	20p	10p	£2.00
UK ECA 7	1	1	3/£1.00	£1.00	50p	20p	10p	£2.00
UK ECA 8	1	1	1/50p, 2/£1.00, 4/£2.00	£1.00	50p	20p	10p	£2.00
USA1	2	2	1/25¢	25¢	25¢			\$1.00
USA2	2	1	1/25¢	25¢	25¢			\$1.00
USA3	1	1	1/25¢	25¢	25¢			\$1.00
USA4	1	1	1/50¢, 3/\$1.00	25¢	25¢			\$1.00
USA5	2	1	1/50¢, 4/\$1.00	25¢	25¢			\$1.00
USA6	1	1	1/50¢	25¢	25¢			\$1.00
USA7	1	1	1/50¢, 3/\$1.00	25¢	25¢			\$1.00
USA8	2	2	1/50¢, 4/\$1.00	25¢	25¢			\$1.00
USA9	3	2	1/25¢, 4/\$1.00	25¢	25¢			\$1.00
USA10	3	3	1/25¢, 4/\$1.00	25¢	25¢			\$1.00
USA11	4	2	1/25¢, 4/\$1.00	25¢	25¢			\$1.00
USA12	4	3	1/25¢, 4/\$1.00	25¢	25¢			\$1.00
USA13	4	4	1/25¢, 4/\$1.00	25¢	25¢			\$1.00
USA14	3	2	1/25¢	25¢	25¢			\$1.00
USA ECA	2	2	1/25¢, 4/\$1.00	\$1.00	25¢	10¢	05¢	\$1.00
USA DC 1	2	2	1/25¢	25¢	\$1.00			\$1.00
USA DC 2	2	1	1/25¢	25¢	\$1.00			\$1.00
USA DC 3	1	1	1/25¢	25¢	\$1.00			\$1.00
USA DC 4	3	2	1/25¢, 4/\$1.00	25¢	\$1.00			\$1.00
USA DC 5	3	3	1/25¢, 4/\$1.00	25¢	\$1.00			\$1.00
USA DC 6	4	2	1/25¢, 4/\$1.00	25¢	\$1.00			\$1.00
USA DC 7	4	3	1/25¢, 4/\$1.00	25¢	\$1.00			\$1.00
USA DC 8	4	4	1/25¢, 4/\$1.00	25¢	\$1.00			\$1.00

Adjustments Menu

Standard Pricing

Select Standard Pricing Mode

DIP Switch coinage is ON

Pricing Mode set by DIP Switches B1

10 of 65

Pricing Mode: USA 10

3 to Start 3 to Continue

1 CREDIT/1 COIN

Coin 1 (Left): .25

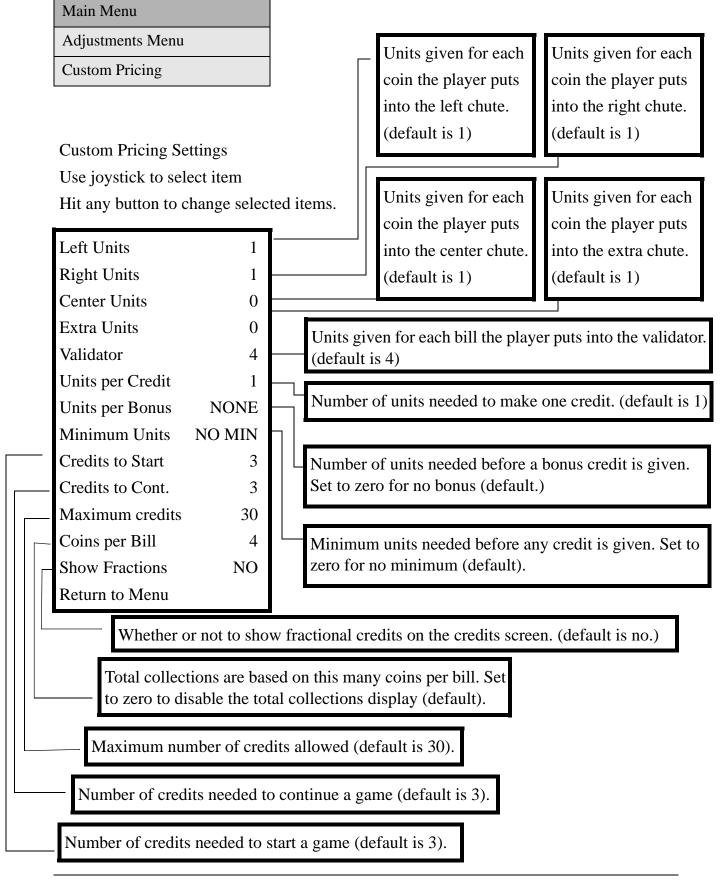
Coin 2 (Right): .25

Coin 3: (Center)

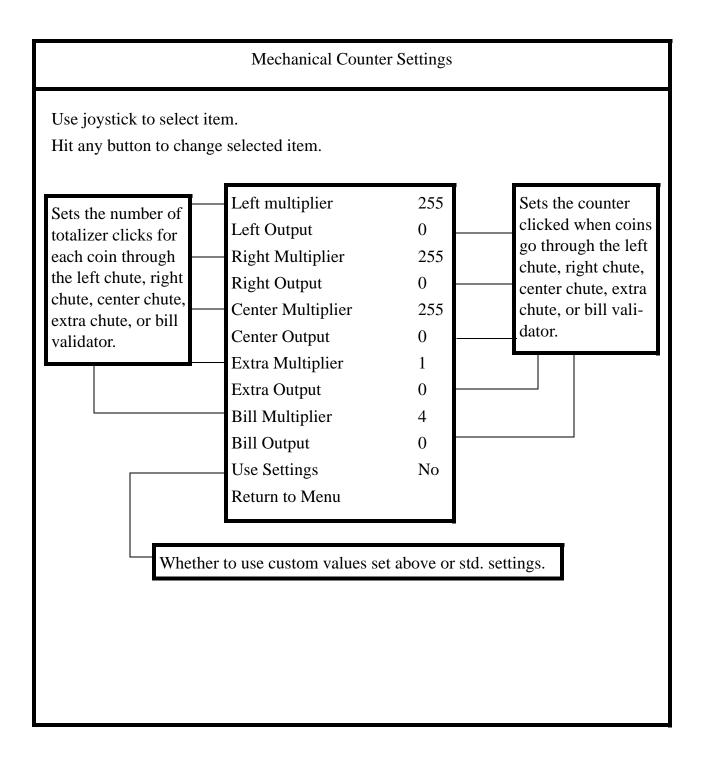
Coin 4: (Extra)

Bill Validator: \$1.00

Hit Any Button to Continue



Main Menu
Adjustments Menu
Mechanical Counters



Main Menu
Adjustments Menu
Bill Validator

Bill Validator

Sets whether or not there is a bill validator installed.

Factory setting is YES

Current setting is YES

YES NO

Select YES or NO with joystick. Confirm choice with any button.

Main Menu Adjustments Menu Tournament Mode

Tournament Mode

Makes changes to game adjustments and features for Tournament Play Factory setting is OFF Current setting is OFF

> ON OFF

Select ON or OFF with joystick. Confirm choice with any button.

Main Menu
Adjustments Menu
Free Play

Free Play

Allows game to be played without credits or inserting coins.

Factory setting is OFF

Current setting is OFF

ON OFF

Select ON or OFF with joystick. Confirm choice with any button.

Main Menu

Adjustments Menu

Game Difficulty

Game Difficulty

Adjusts the difficulty level of the game.

Factory setting is 3 MEDIUM

Current setting is 3 MEDIUM

3 MEDIUM

Select with joystick.

Confirm choice with any button.

Main Menu
Adjustments Menu
Game Clock Speed

Multi Player Game Timer Speed

Adjusts the speed of the Multi-Player

Game Clock. 60 = Real Time.

Lower values make the Game Clock Faster

Factory Setting is 40

40

Select with joystick.
Confirm choice with any button.

Main Menu
Adjustments Menu
Winner Stays

Winner Stays

Determines if the winner of a
multi-player game will be awarded
a free game
Factory setting is OFF
Current setting is OFF

ON OFF

Select ON or OFF with joystick. Confirm choice with any button.

Main Menu
Adjustments Menu

Attract Mode Sounds

Attract Mode Sounds

Selects whether or not sounds will be played during attract mode.

Factory setting is ON Current setting is OFF

> ON OFF

Select ON or OFF with joystick. Confirm choice with any button.

Main Menu
Adjustments Menu
Blood Level

Game Blood Level

Determines the amount of blood effects that will be displayed in the game.

This adjustment can be overriden by the NO BLOOD switch SW1-1 (See manual)

Factory setting is Default Blood

Current setting is Default Blood

Default, No Blood, or Max Blood
Select Level with joystick.

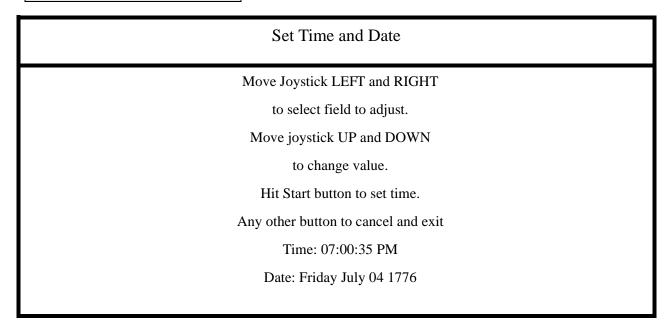
Confirm choice with any button.

Main Menu
Utilities
Clear Credits

Clear Credits	
CLEAR CREDITS ARE YOU SURE? YES NO	

Screens are essentially the same for Clear Coin Counter, Clear Game Audits, Reset all Player Codes, Reset High Scores, Default Adjustments, and Factory Settings

Main Menu
Utilities
Set Time and Date



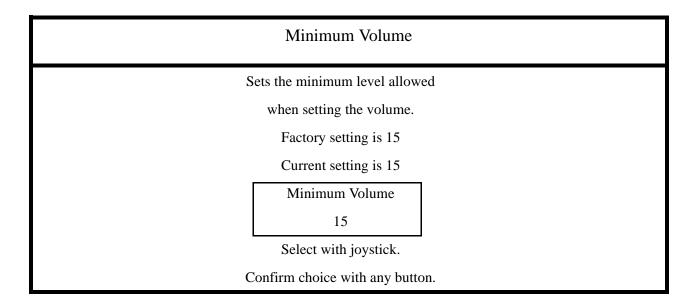
System Information

System Information Game serial number Game Type Date of manufacture Game Code Version Game Code compiled Diag code version Disc ASIC U11 Version Hit any Button to Continue

Main Menu
Volume Adjustments
Set Volume

Set Volume	
Adjust volume with Joystick	
or Volume +/- Buttons.	
Hit Any Other Button to Exit.	
MAX	volume: 16

Main Menu Volume Adjustments Minimum Volume



NOTES: